Stream-Select, Switching, and Shutoff Valve Assemblies



TT2 and T2 Series

- Provide multiple valve operations in a single, compact unit
- Require fewer tubing connections than conventional systems
- Save cabinet space and installation time
- Include 316 stainless steel valve and actuator



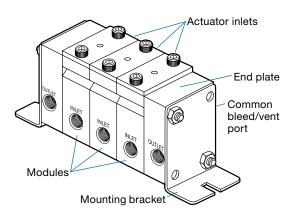
Features

All Models

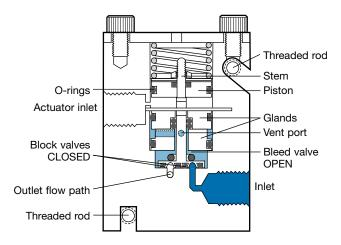
- Compact design reduces space requirements.
- Low internal volume enhances purging and cleaning and carries a smaller sample.
- Built-in pneumatic actuators provide positive, repetitive shutoff with fewer potential leak points than conventional
- Stainless steel construction provides enhanced corrosion resistance.
- 1/16, 1/8, and 1/4 in. and 3 mm Swagelok tube fitting and 1/8 in. female NPT end connections facilitate system versatility.

TT2B Models

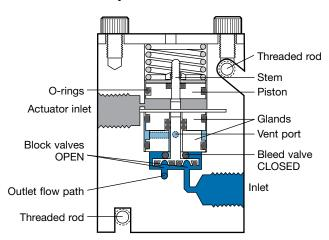
- Modules assemble to provide shutoff or stream selection in process analyzer sampling systems.
- Common vent ports enable detection and control of fugitive emissions and prevent mixing of system media with actuation media.



TT2B1 Normally Closed Module in CLOSED Position



TT2B1 Normally Closed Module in OPEN Position



Technical Data

Orifice	Temperature Rating	Pressure Rating	Actuator Proceure o		sure, psig (bar)
in. (mm)	°F (°C)	psig (bar) Mode		Minimum	Maximum
End plates: 0.052 (1.32) Modules: 0.070 (1.8)	0 to 300 (-17 to 148): fluorocarbon FKM O-rings	100 (6.8)	Normally closed	50 (3.5)	
Body (T2A1 and T2C1 with 1/8 in, female NPT	0 to 200 (-17 to 93): ethylene propylene O-rings	200 (13.7)	High-pressure normally closed	90 (5.0)	150 (10.3)
connections and all T2D1 models): 0.110 (2.8)	20 to 300 (-6 to 148): Kalrez [®] O-rings	300 (20.6)	Normally open and double acting	80 (5.6)	

Testing

Every TT2 and T2 series valve is factory tested at room temperature with nitrogen at its maximum rated pressure. Block and bleed valve seals have a maximum allowable leak rate of 0.1 std cm³/min. Shell testing is performed on piston, cap, and module seals to a requirement of no detectable leakage with a liquid leak detector.

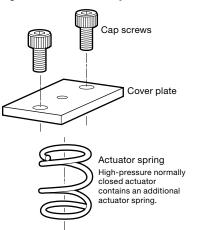
Cleaning and Packaging

All TT2 and T2 series valves are cleaned and packaged in accordance with Swagelok Standard Cleaning and Packaging (SC-10), MS-06-62.

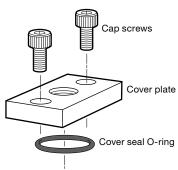


Materials of Construction

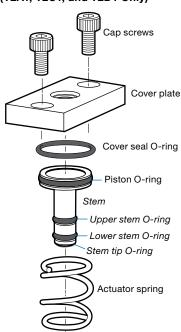
Normally Closed and High-Pressure Normally Closed Actuator



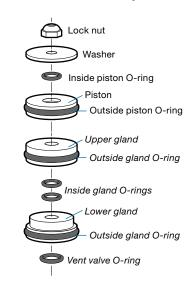
Double-Acting Actuator

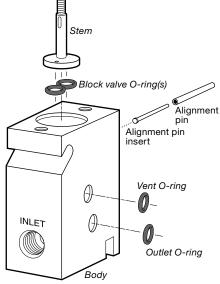


Normally Open Actuator and Stem (T2A1, T2C1, and T2D1 Only)



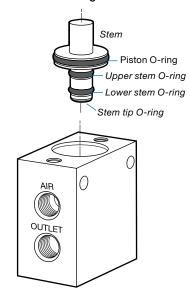
TT2B Module Subassembly





TT2B1 and TT2B2 body shown.

T2A1, T2C1, and T2D1 Normally Closed and Double-Acting Module Subassembly



T2A1 body shown.

Component	Model	Material
Cap screws	All	18-8 SS
Cover plate	All	304 SS
Actuator spring(s)	All	302 SS/ ASTM A313
Lock nut	TT2B	Nylon
Washer	1126	316 SS
Piston	All	416 SS
Actuation media O-rings (nonwetted)	All	Fluorocarbon FKM
Body, glands, stem	All	316 SS
System media O-rings (wetted)	All	Fluorocarbon FKM, Kalrez, or ethylene propylene
Alignment pin		18-8 SS
Alignment pin insert		416 SS
End plate (not shown)		316 SS
Mounting bracket (not shown), threaded rods (2) (not shown)	TT2B	304 SS
Nuts (4) (not shown)		316 SS
Lubricant	All	Silicone-based

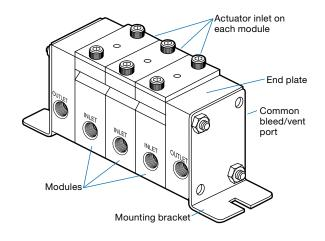
Wetted components listed in italics.

TT2B Models

The TT2B models are compact assemblies of stream-select modules with built-in pneumatic actuators that can introduce any one of a number of samples to a process analyzer.

An assembly consists of two end plates, two mounting brackets, and one or more modules. The number of modules is determined by the number of incoming streams. Modules can be added or removed easily as the number of incoming streams changes.

System media connections are available in 1/8-in. and 3-mm female Swagelok tube fittings and 1/8-in. female NPT fittings.



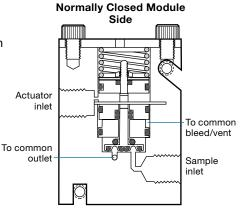
Three-Module Assemblies, Center Module Actuated

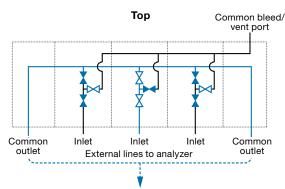
TT2B1

 Double block and bleed stream-select assembly with common bleed/vent port

Each module contains:

- Two block valves
- One bleed valve Pneumatic actuator.





Closed

Open

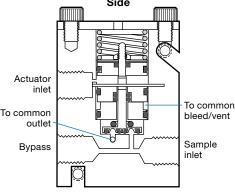
TT2B2

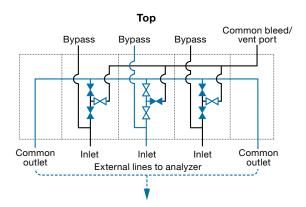
 Double block and bleed stream-select assembly with integral bypass and common bleed/vent port

Each module contains:

- Two block valves
- One bleed valve
- Bypass port
- Pneumatic actuator.

Normally Closed Module Side





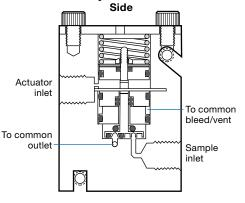
TT2B3

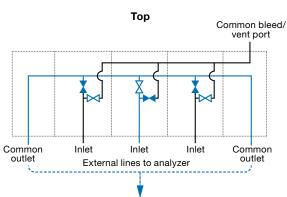
Modular three-way switching stream-select assembly with common bleed/vent port.

Each module contains:

- One block valve
- One bleed valve
- Pneumatic actuator.

Normally Closed Module





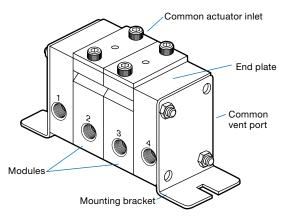


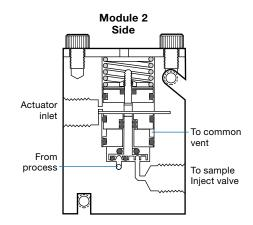
TT2B4

 Two-module assembly with common actuator port and common vent port

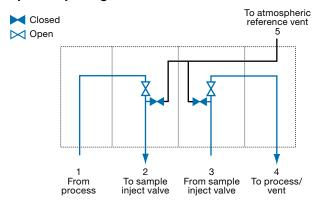
Each module contains:

- One block valve
- One bleed valve.

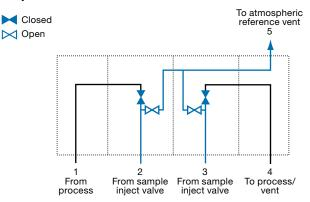




Sample Loop Purge Mode—Actuated Position

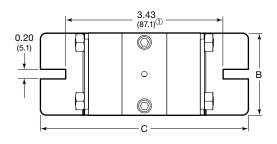


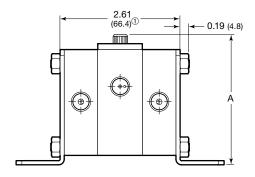
Atmospheric Reference Vent Mode—Normal Position



TT2B Dimensions

Dimensions, in inches (millimeters), are for reference only and are subject to change. Actuator inlet port: all models, 1/8 in. female NPT.





		Basic Ordering	Dimensions, in. (mm)			
Model	odel Description		Α	В	С	
TT2B1	Modular double block and bleed stream-select assembly	SS-TT2B1				
TT2B2	Modular double block and bleed stream-select assembly with bypass port	SS-TT2B2	0.76 (70.1)	1 75 (44.4)	4.53 (115) ^①	
TT2B3	Modular 3-way switching stream-select assembly	SS-TT2B3	2.76 (70.1)	1.75 (44.4)		
TT2B4	Two-module sample loop purge and atmospheric reference vent assembly	SS-TT2B4			5.51 (140)	

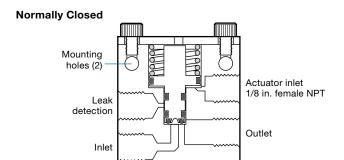
① Dimensions for 1-module assembly; for each additional module, add 0.98 in. (24.9 mm).



- Wodel

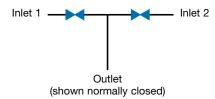
- Positive, repetitive shutoff for gas or liquid service
- Inlet, outlet, and vent/leak detection available in 1/16 and 1/8 in. and 3 mm female Swagelok tube fittings and 1/8 in. female NPT end connections



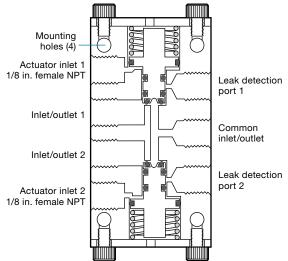


T2C1 Model

- Two independently actuated shutoff valves are in one body with functions of a 3-way (switching) valve.
- Bidirectional flow is possible.
- All three ports can be open or closed at the same time.
- System media connections are available in 1/16 and 1/8 in. and 3 mm female Swagelok tube fittings and 1/8 in. female NPT end connections.



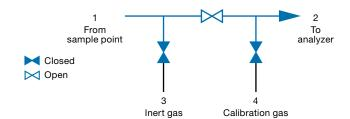
Normally Closed



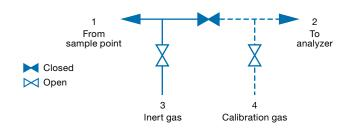
T2D1 Model

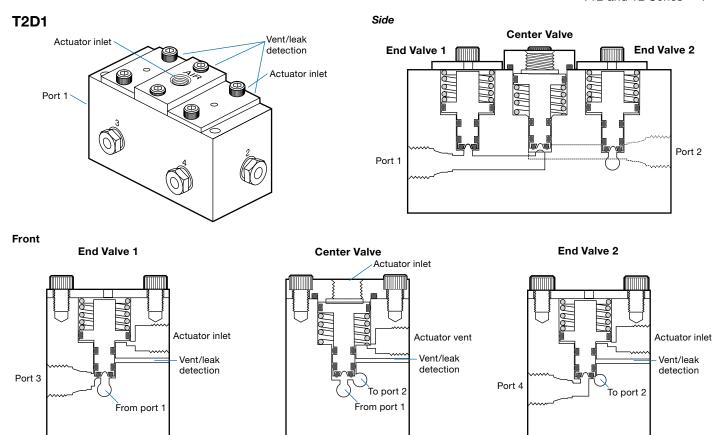
- Three-shutoff-valve assembly is designed for use in continuous emissions monitoring systems (CEMS).
- Design allows reversing flow to clear a sample probe while simultaneously allowing calibration of an analyzer.
- Two end valves are normally closed; center valve is normally open. In this position, system media begins at port-1, flows through the normally open center valve, and flows out the other side through port 2.
- When valves are actuated, center valve closes and two end valves open. This position allows an analyzer to receive a calibration gas from port 4, while an inert gas from port-3 clears the sample probe.
- System media connections are available in 1/4-in. female Swagelok tube fittings.

Normal Position



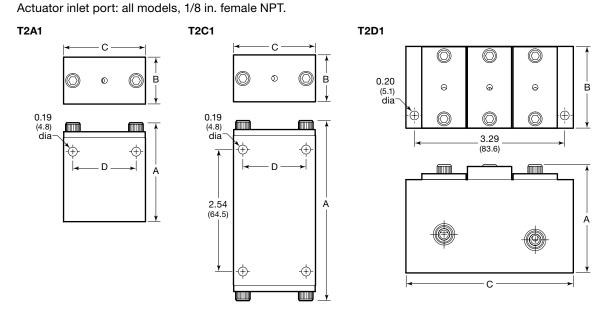
Actuated Position





T2A1, T2C1, and T2D1 Dimensions

Dimensions, in inches (millimeters), are for reference only and are subject to change.



			Dimensions, in. (mm)			
Model	Description	Ordering Number	Α	В	С	D
T2A1	2-way shutoff valve, one-piece body	SS-T2A1	2.06 (52.3)			
T2C1	Two shutoff valves with common outlet, 3-way switching valve, one-piece body	SS-T2C1	3.75 (95.2)	0.98 (24.9)	1.75 (44.4)	1.35 (34.3)
T2D1	Three shutoff valves in one-piece body for continuous emissions monitoring (CEMS)	SS-T2D1	2.31 (58.7)	1.75 (44.4)	3.67 (93.2)	_



Ordering Information

To create a TT2 or T2 series valve assembly ordering number:

 Select a basic ordering number from **Dimensions**. Example: SS-TT2B1

Add a system media (wetted) O-ring material designator.

Example: SS-TT2B1V

اسان	Material	Designator
rial	Fluorocarbon FKM	V
v	Kalrez	K
V	Ethylene propylene	Е
21)1	•	· ·

3a. For T2A1, T2C1, or T2D1 models, skip to step 4.

3b. For TT2B1, TT2B2, or TT2B3 models, add the desired number of valve modules.

Example: SS-TT2B1V3

3c. For TT2B4 models, add 2 to the ordering number.

Example: SS-TT2B4V2

4. Add an end connection designator.

End Connection	Designator	Availability	
1/8 in. female NPT	F2	TT2B1, TT2B2, TT2B3, TT2B4, T2A1, T2C1	
1/16 in. female Swagelok tube fitting	FS1	T2A1, T2C1	
1/8 in. female Swagelok tube fitting	FS2	TT2B1, TT2B2, TT2B3	
3 mm female Swagelok tube fitting	I ESSIMIN		
1/4 in. female Swagelok tube fitting	FS4	T2D1	

Example: SS-TT2B1V3F2

5. Add an actuator designator(s).

Actuator	Designator	Availability	
Normally closed	-C	All models	
Normally open	-0	T2A1, T2C1, T2D1	
Double acting	-D	All models	
High-pressure normally closed	-H		
Normally closed, normally open, normally closed ^①	-COC	T2D1	

① Standard for T2D1 models.

Valves with the **same actuator** require one designator.

Example: SS-TT2B1V3F2-**C** for all three actuators in the assembly to be normally closed.

Valves with **different actuators** require individual designators.

Example: SS-TT2B1V3F2-**CDH** for the first actuator to be normally closed, the second to be double acting, and the third to be high-pressure normally closed.

Valves with **repetitive-pattern actuators** can be designated by listing the designators for that pattern only once.

Example: SS-TT2B1V8F2-**CD** for the first actuator to be normally closed, the second to be double acting, the third to be normally closed, the fourth to be double acting, and so forth through the eight-valve assembly.

Accessories

Maintenance Kits

TT2 and T2 Module Rebuild Kits

Kits include all internal components, plus bleed and outlet O-rings (TT2B1, TT2B2, TT2B3 models) or vent and actuator O-rings (TT2B4 model).

1. Start with the basic kit ordering number SS-91K-T.

Add a model designator. Example: SS-91K-TT2B1

3. Add an O-ring^① designator. Example: SS-91K-TT2B1**V**

Add an actuator designator.
 Example: SS-91K-TT2B1V-C

Model	Designator
TT2B1, TT2B2	T2B1
TT2B3	T2B3
TT2B4	T2B4
T2A1, T2C1, T2D1	2A1 ²

 $\ensuremath{\mathbbm O}$ When ordering a kit with Kalrez O-rings to rebuild a T2B module, add -006 after the actuator designator.

Example: SS-91K-TT2B1K-C-006

② Kit rebuilds one valve.

Safe Product Selection

When selecting a product, the total system design must be considered to ensure safe, trouble-free performance. Function, material compatibility, adequate ratings, proper installation, operation, and maintenance are the responsibilities of the system designer and user.

Caution: Do not mix or interchange parts with those of other manufacturers.

TT2 Module Kits

Kits include complete, tested modules ready for insertion into an existing T2B or TT2B assembly.

1. Start with basic kit ordering number SS-1K-T.

Add a model designator. Example: SS-1K-TT2B1

Add an O-ring designator. Example: SS-1K-TT2B1V

 Add an end connection designator: Example: SS-1K-TT2B1VF2

Add an actuator designator. Example: SS-1K-TT2B1VF2-C

Warranty Information

Swagelok products are backed by The Swagelok Limited Lifetime Warranty. For a copy, visit swagelok.com or contact your authorized Swagelok representative.

Swagelok—TM Swagelok Company Kalrez—TM DuPont © 2002, 2004, 2005, 2007, 2008 Swagelok Company Printed in U.S.A., GLI August 2008, R5 MS-02-174